IAQ Management with a Human Health Score

Stephanie Taylor, MD, M Arch



Building Science Summer Camp

August 2, 2023

Hello again. I am busy, we all are busy!













& Luigi


Picking up from last year.....





Me as a medical student, working in Papua New Guinea

Non-hygienic appearing conditions, yet few infections



Wewack General Hospital, Papua New Guinea 1983






We have a serious disconnect in managing the human environment for health



Building Management

- Conserve energy
- Avoid disasters
- Follow best practices and codes



Medicine

- Heal patients
- Follow clinical protocols
- Avoid lawsuits



Indoor exposures are clearly important, but there are additional IAQ influences that also impact health

Impact of IAQ on human immunity

Quantity and infectivity of bio-aerosols (Wells Riley)



Impact of IAQ on human tissues

Influence of IAQ and building materials on the indoor microbiome

B4H Vital Signs™ is a diagnostic tool that integrates toxicology, epidemiology and medical research to determine the real time influence of IAQ on the human body and microbial transmission.



Identify comprehensive IAQ constituents that alone and in combination impact occupant health

Thermal (temp and RH);

- mucosal hydration
- immune functioning
- heart rate and blood pressure

Particulate matter (3 bins):

- airway irritation, allergic reactions
- clotting (strokes, heart attacks, DVTs)
- bioaerosol carriers and surrogate measurements

Gases (polar and nonpolar)

- airway inflammation
- skin penetration
- cognitive impact





MANAGING IAQ WITH A HEALTH SCORE

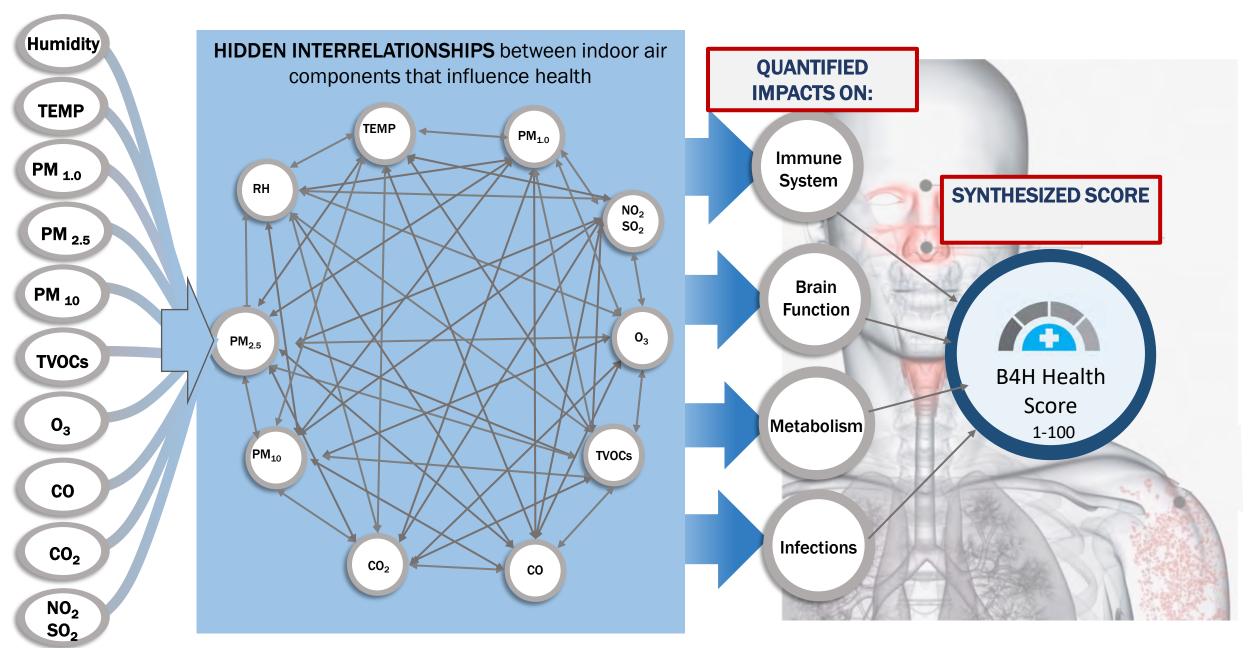
MEASURE CONTINUOUSLY MONITOR INDOOR & OUTDOOR AIR Outdoor Sensor **Indoor Sensors**







Holistic Analysis of the Impact of IAQ on Human Physiology



Communicate Findings

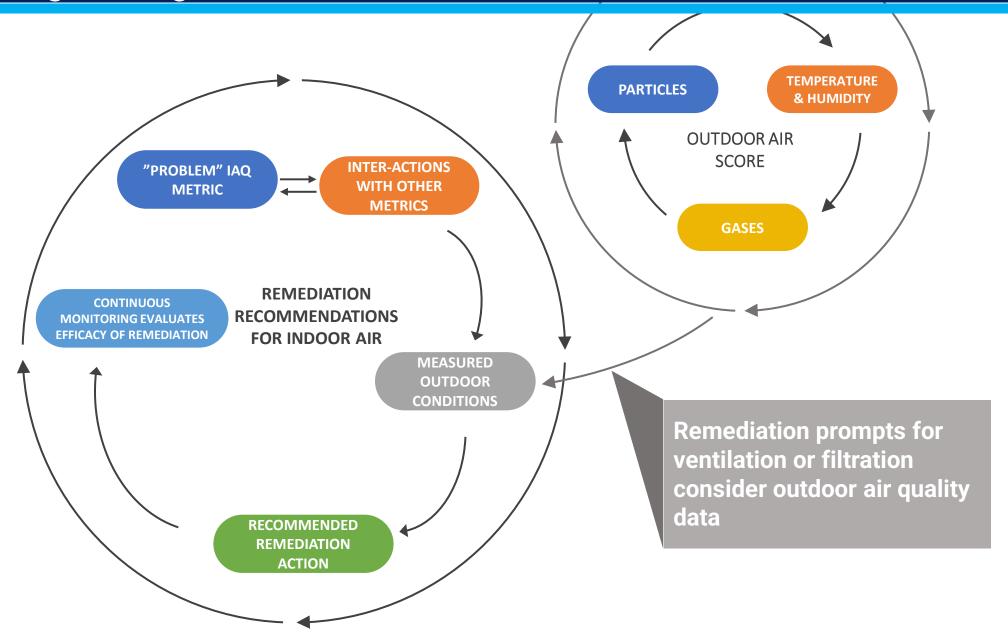
Stream real time indoor and outdoor data from multiple devices to dashboard

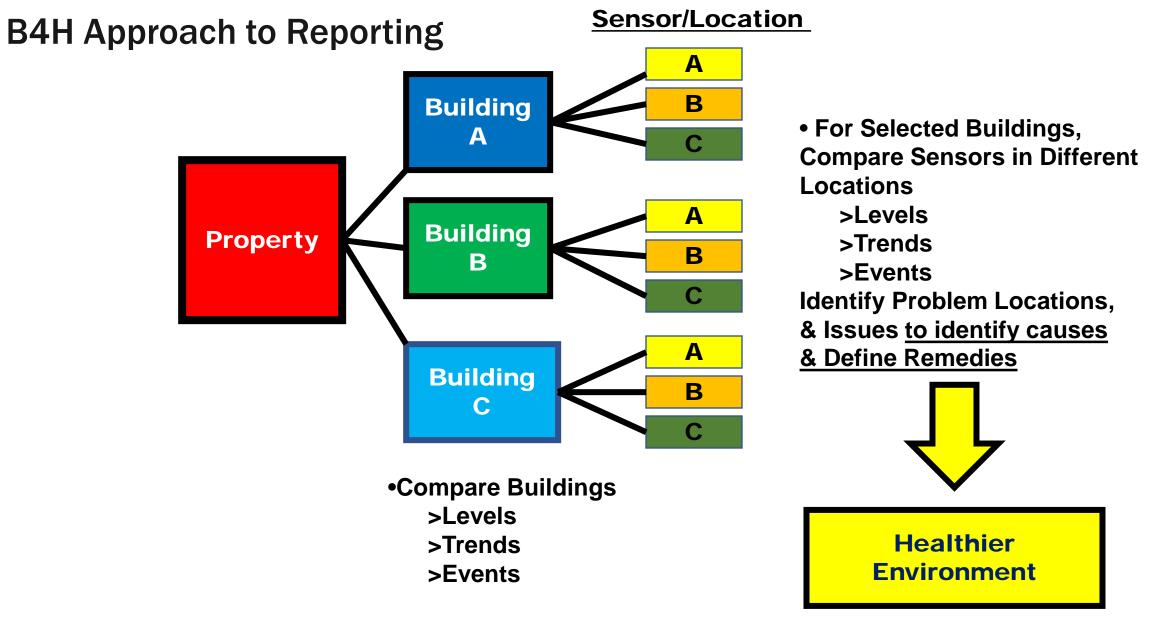
Visualize your indoor Health Score and data trends across building and portfolio sensors

Communicate timely alerts and remediation recommendations

- Scalable
- Cloud-based
- Latest security protocols
- WiFi Enabled
- API Availability
- Graphing and reporting

Continuous monitoring of indoor and outdoor metrics guides efficient IAQ and building management





Identify Buildings With Potential Health Risks

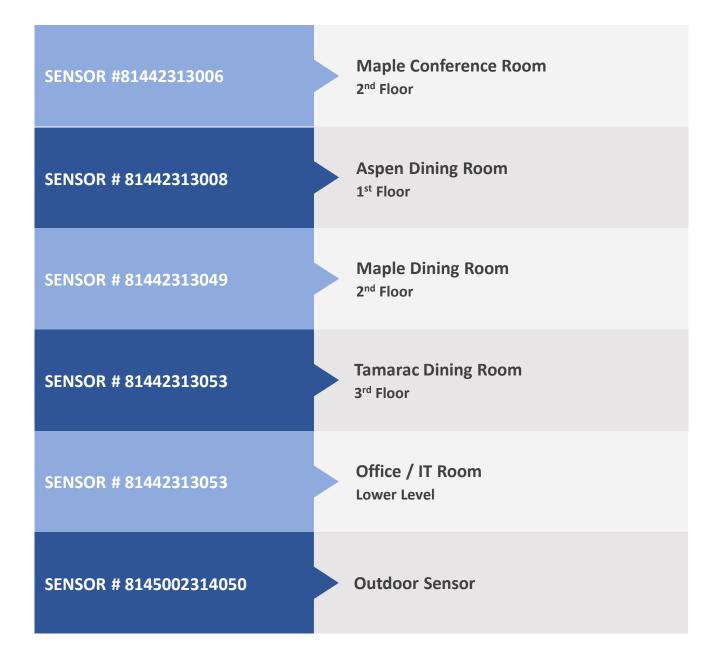


Sensor Locations

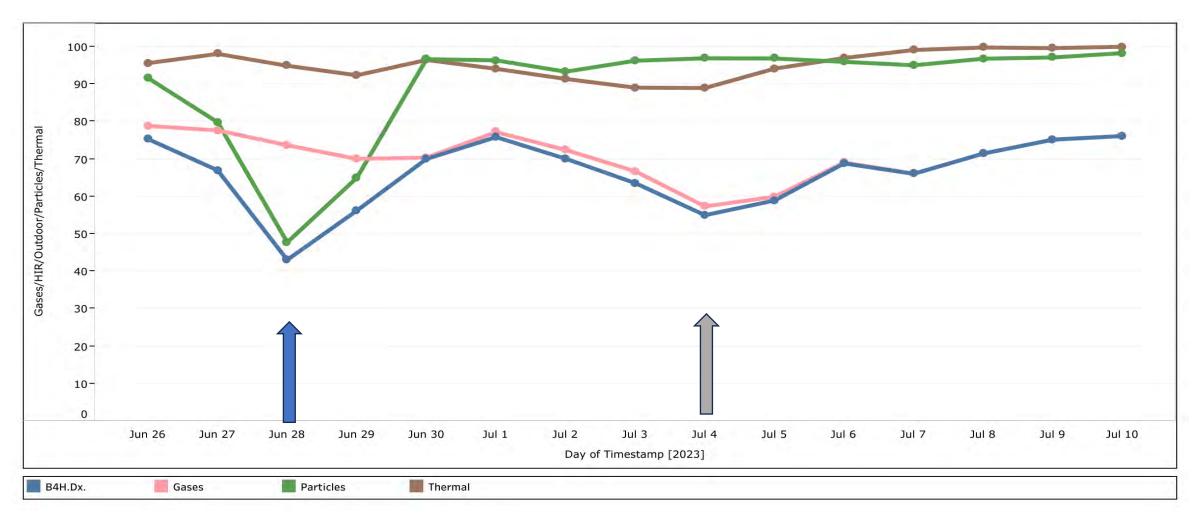
Reporting Period 06. 26. 2023 - 07.10.2023

Building Details

Plymouth, MN



Vital Signs Average Score for All Indoor Sensors



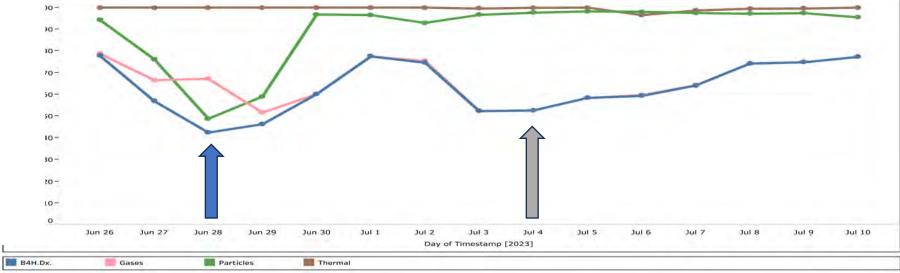
Something happened June 28, driven by particles

Something happened July 4, driven by gases

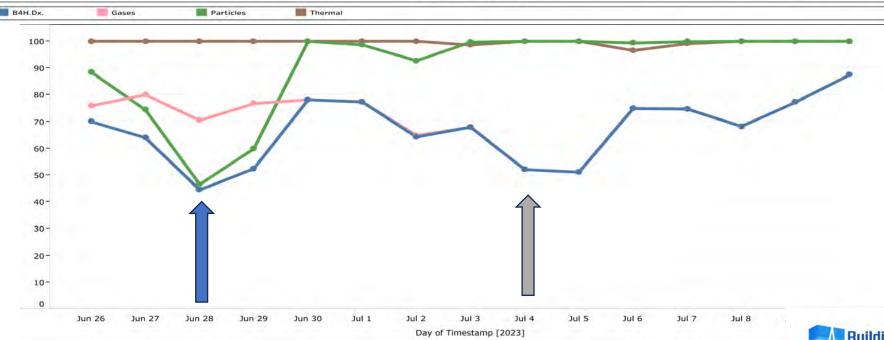
Vital Signs Scores for Individual Indoor Sensors Reporting Period 06.26 - 07.10.2023

Maple Conference Room

2nd Floor

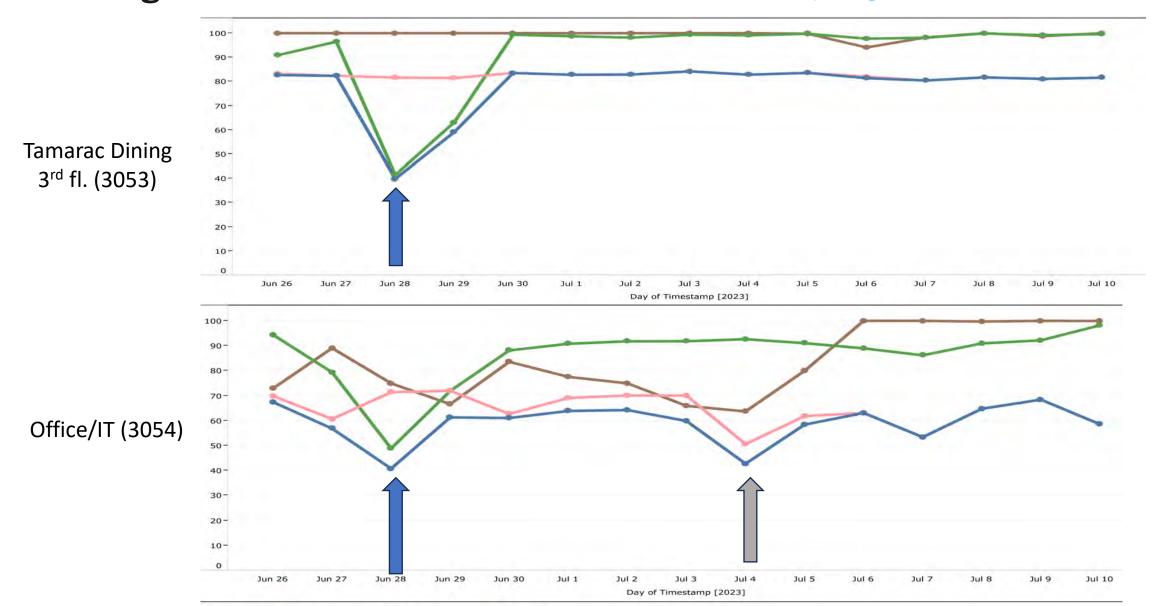


Maple Dining Room 2nd Floor





Vital Signs Scores for Individual Indoor Sensors Reporting Period 06.26 - 07.10.2023

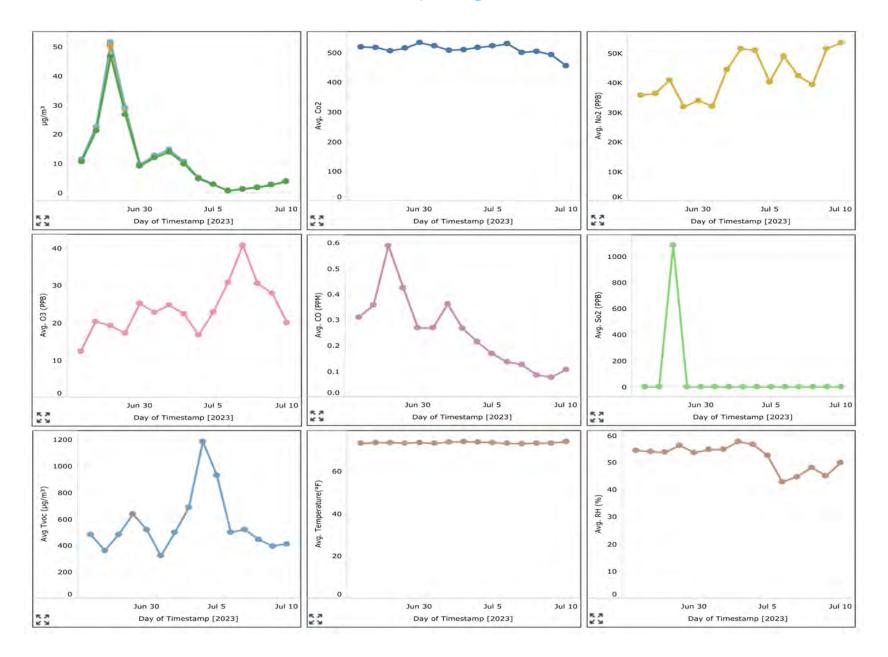


Particles

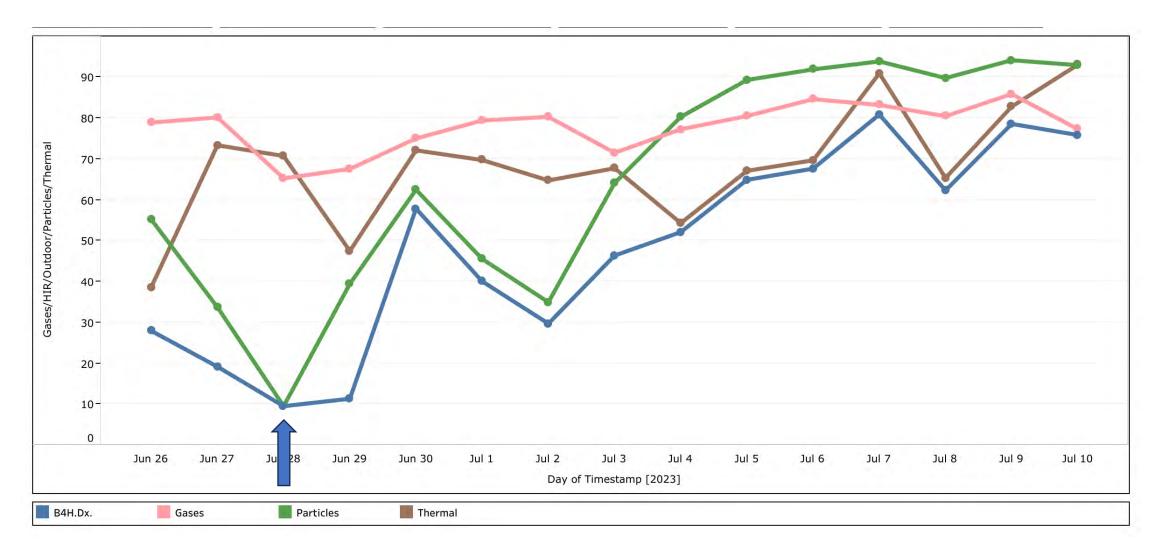
Gases

Thermal

Indoor Sensor - Raw Data Values Reporting Period 06.26 - 07.10.2023

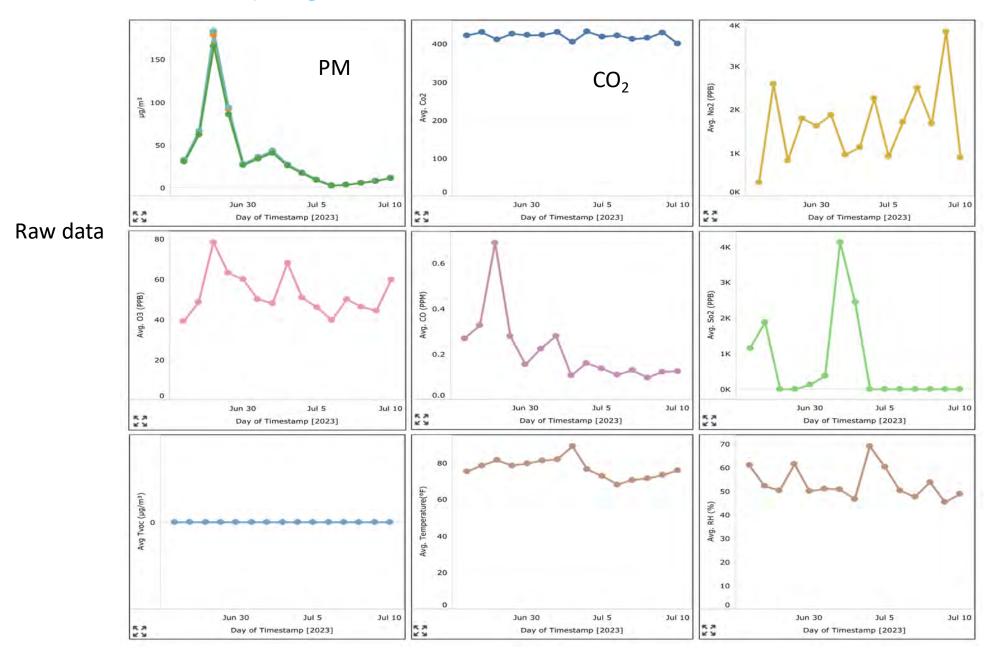


Outdoor Sensor Vital Signs Reporting Period 06.26 - 07.10.2023

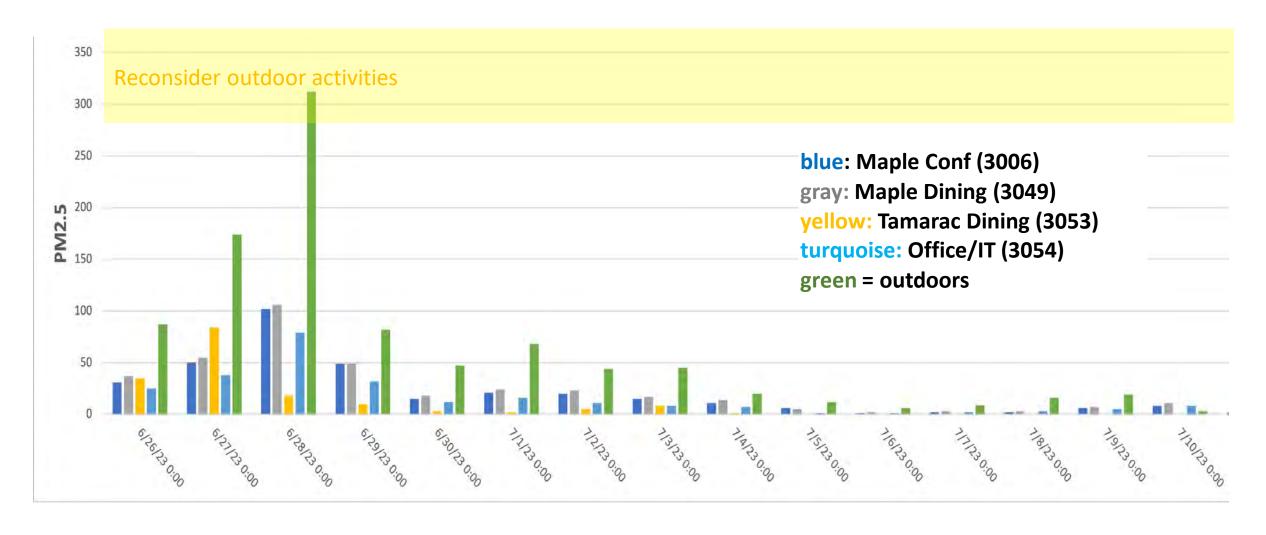


Decline in outdoor score is due to particles, most likely from wildfires

Outdoor Sensor Reporting Period 06.26 - 07.10.2023



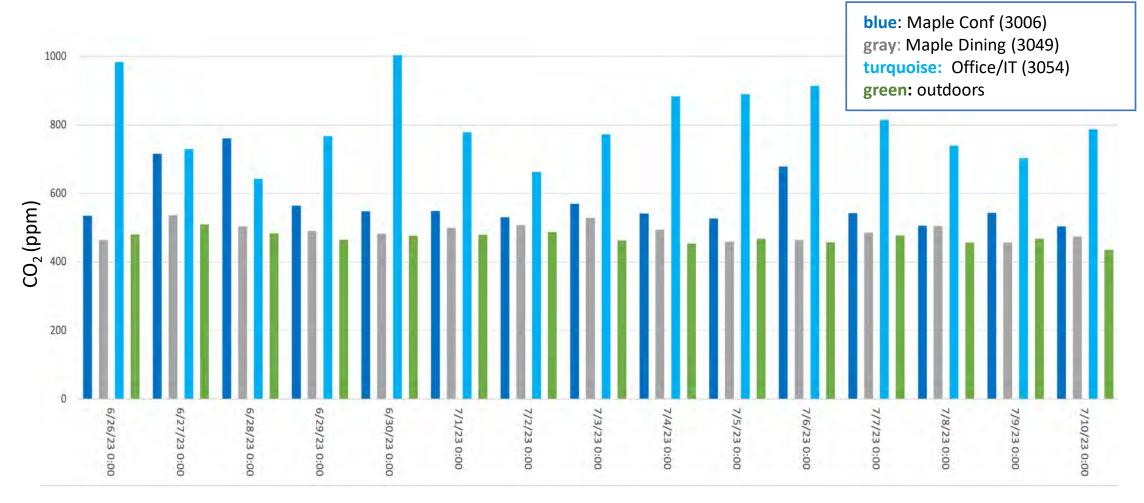
Outdoor & Room Sensors Raw Data: PM_{2.5} - Reporting Period 06.26 - 07.10.2023



- Outdoor PM_{2.5} are driving indoor levels
- On worst day, remediation was needed

Outdoor & Room Sensors Raw Data: Carbon Dioxide - Reporting Period 06.26 -

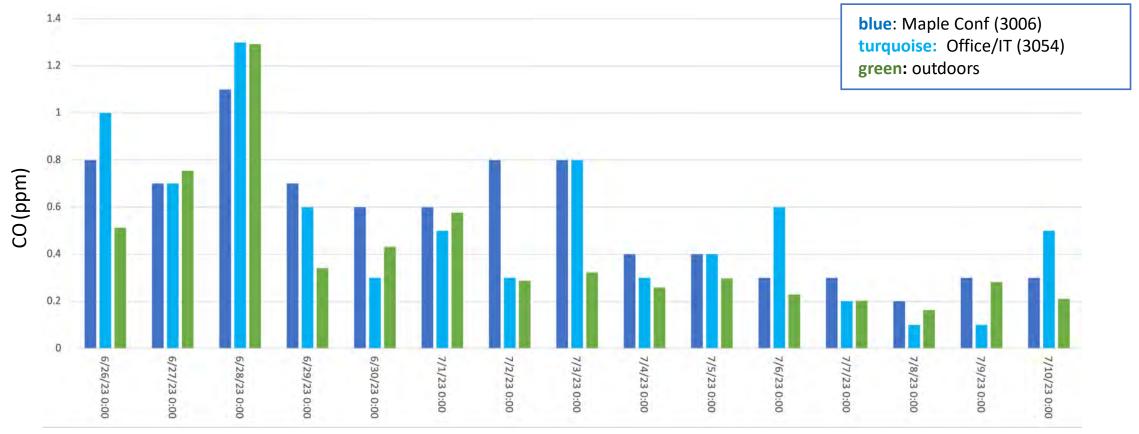
07.10.2023



- Levels are acceptable
- Maple conf room and office have indoor CO₂ sources (probably occupants)

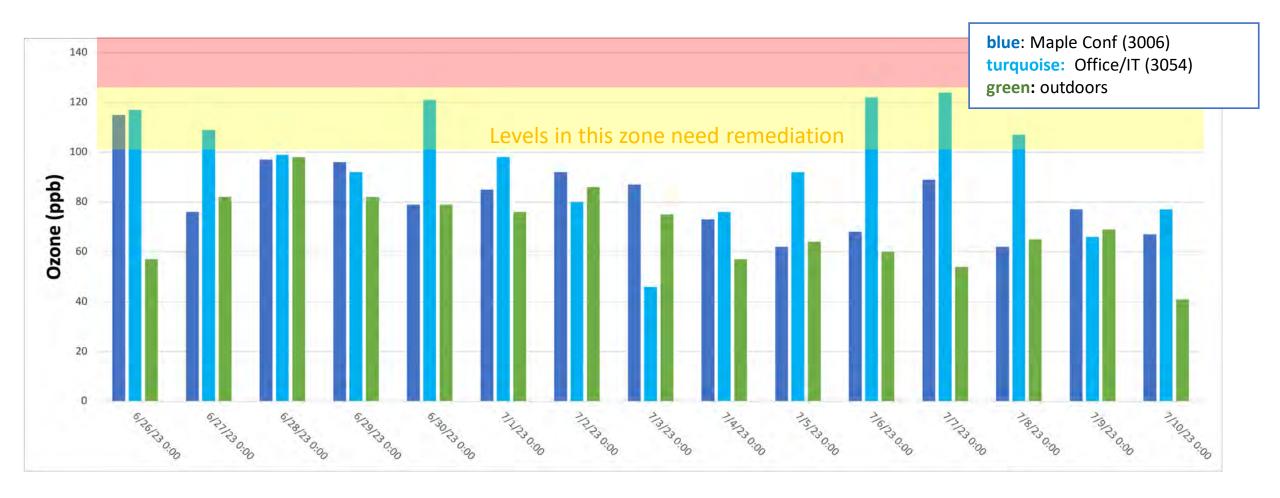
Outdoor & Room Sensors Raw Data: Carbon Monoxide - Reporting period 06.26 -

07.10.2023



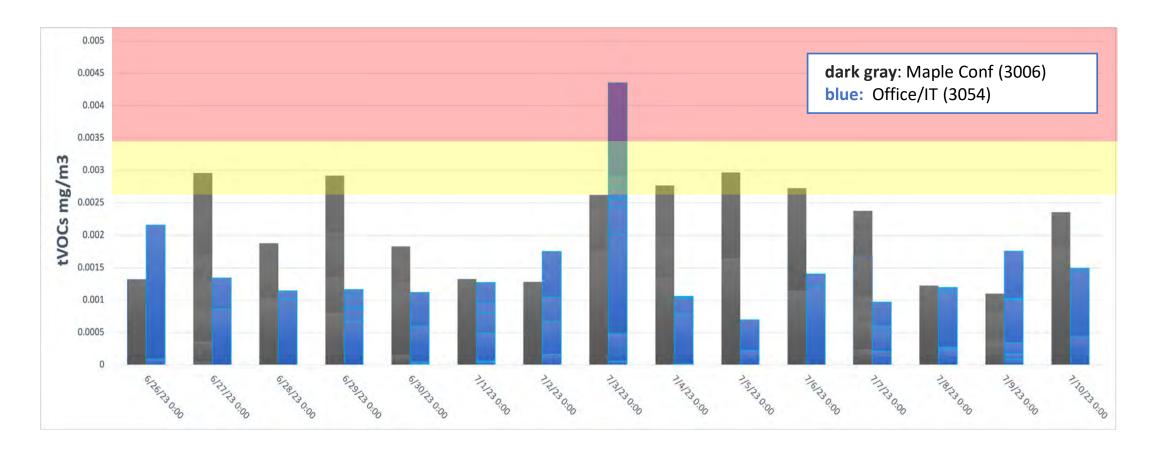
- Levels are acceptable for <u>non</u>-vulnerable populations
- Maple conf room and office have intermittent indoor CO sources or ventilation intakes near outdoor combustion sources (parking lot)

Outdoor & Room Sensors Raw Data: Ozone - Reporting Period 06.26 - 07.10.2023



- Levels are mostly acceptable for non-vulnerable populations, although office needs intervention
- Maple conf. room and office have intermittent indoor ozone sources or increased levels driven by sunlight

Outdoor & Room Sensors Raw Data: tVOCs - Reporting Period 06.26 - 07.10.2023



- Levels are *mostly* acceptable for <u>non</u>-vulnerable populations, except office needs intervention
- Maple conf room and office have intermittent tVOC levels that are too high

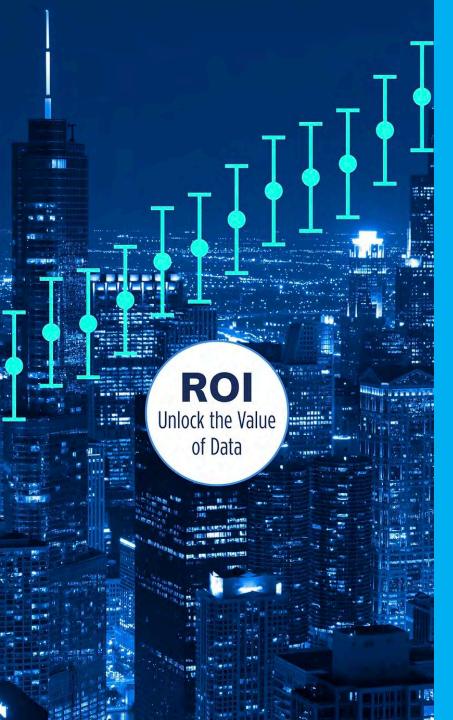
CONCLUSIONS

- In general, indoor health scores are acceptable for non- vulnerable populations
- Office has highest carbon dioxide and ozone
- First floor rooms have a lower scores than higher floors

SUGGESTIONS

- Decrease ventilation during periods when outdoor score is low, using indoor air recirculation and appropriate filtration
- Use indoor interventions such as UVC, localized filters or other strategies to increase effective air change rates
- Identify sources of indoor CO and CO₂
- Increase ventilation when outdoor score is high and indoor scores drop





Unlock the Value of IAQ and Outdoor Air Data for Better Health and Building Efficiency

ROI of Healthy Occupants in Senior Living Communities

Financial
Benefits to
Managing IAQ
For Health

Reduce staff fatigue, absenteeism from airborne illnesses

Optimize resident health to reduce hospital transfers and non-reimbursed empty bed days

Save energy costs by remediating only when necessary, and choosing the most effective intervention

Increase occupant and family confidence, avoid cancelling social activities

Differentiate your community in a competitive market

Attract and retain staff and residents



Thank you!

Stephanie Taylor, MD, M Arch

stephanie@b4hinc.com

www.B4Hinc.com



