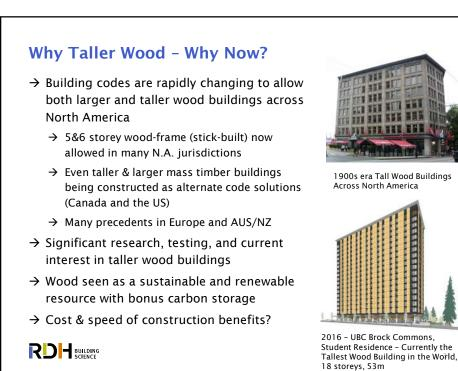
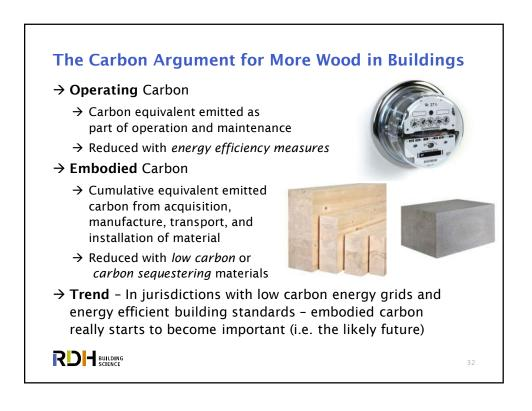







## What Makes Mass Timber Buildings Unique? $\rightarrow$ Use of engineered mass timber components $\rightarrow$ Alternate structural systems (post/beam, engineered panels, infill components) $\rightarrow$ Unique & new connections, interfaces & details → Hybrid steel-wood-concrete components & connections → Longer & heightened exposure of large wood components to rain and weathering during construction $\rightarrow$ Is not the same as stick built mid-rise wood-frame, but is also different from high-rise steel or concrete structures

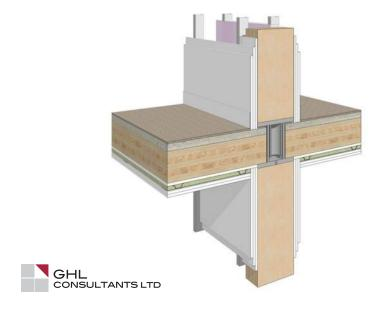








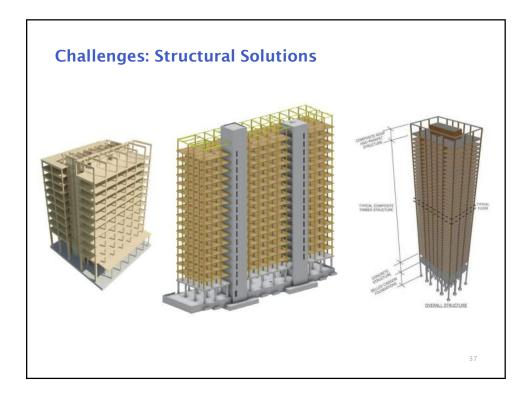
35

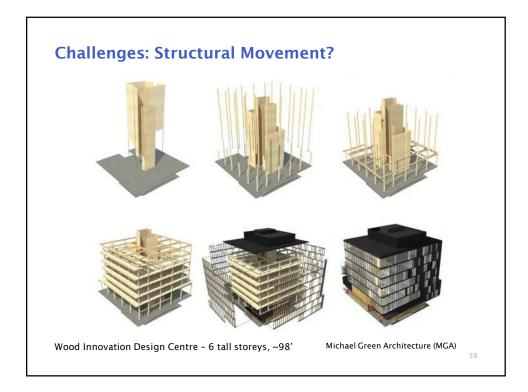


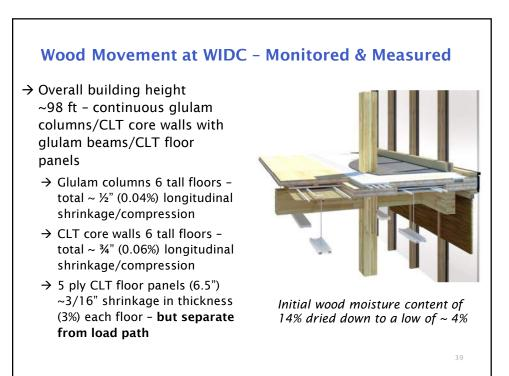
## **Challenges: Fire Code Solutions - Encapsulation**


## **Challenges: Fire Code Solutions - Charring**










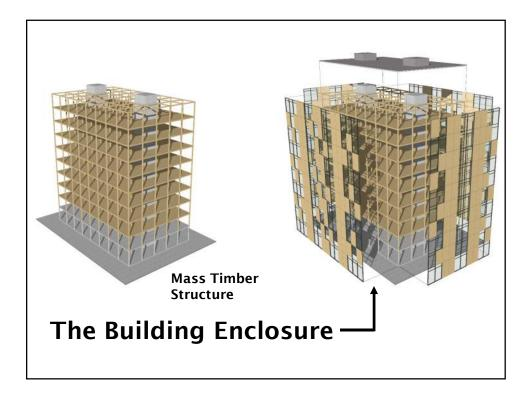


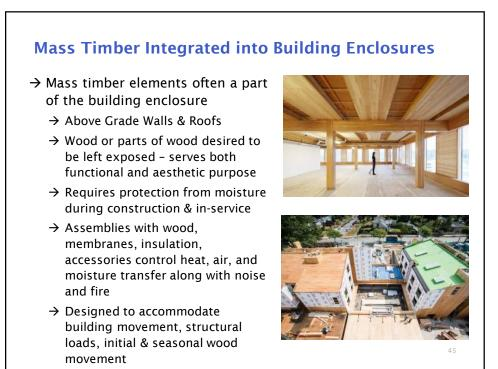












## Taller Wood Building Structures

- $\rightarrow$  Potentially fast
- $\rightarrow$  Sensitive to moisture
- → Greater movement (shrinkage & drift)
- $\rightarrow$  Fire code challenges
- → Mixed steel, concrete & wood components & connections



